

College Data

Annual Report 2018-2019



ANNUAL REPORT COLLEGE DATA

2018-2019

Office of Institutional Effectiveness and Research
Alvin Community College
3110 Mustang Road
Alvin, TX 77511

Alvin Community College is an equal opportunity institution and does not discriminate against anyone on the basis of race, religion, color, sex, pregnancy, gender equity, sexual orientation, parental status, national origin, age, disability, family medical history or genetic information, political affiliation, military service or veteran's status.

CONTENTS

PREFACE	III
GENERAL DESCRIPTION	III
MAP OF ALVIN COMMUNITY COLLEGE DISTRICT AND SERVICE AREA	IV
INSTITUTIONAL PROFILE	1
ALVIN COMMUNITY COLLEGE HISTORY	
BOARD OF REGENTS	4
ORGANIZATIONAL STRUCTURE	5
MISSION, VISION AND PURPOSE	6
GENERAL INFORMATION	8
ALVIN COMMUNITY COLLEGE FOUNDATION, INC	10
ALVIN COMMUNITY COLLEGE	11
FALL 2019 STUDENT DATA	12
STUDENT CHARACTERISTICS	13
ENROLLMENT BY LOCATION – UNDUPLICATED,	13
ENROLLMENT BY AGE - FALL 2019 ALL TERMS	14
ENROLLMENT BY RESIDENCY STATUS - FALL 2019 ALL TERMS	15
GEOGRAPHICAL LOCATION OF STUDENTS - FALL 2019 ALL TERMS	16
ENROLLMENT BY GENDER AND STATUS	17
ENROLLMENT BY ETHNICITY	18
DUAL ENROLLMENT - FALL 2019 ALL TERMS	19
DUAL ENROLLMENT BY LOCATION	19
DUAL ENROLLMENT BY GENDER	19
DUAL ENROLLMENT BY ETHNICITY - FALL 2019 ALL TERMS	20
DUAL ENROLLMENT LOCATION BY ETHNICITY BREAKDOWN	20
ENROLLMENT BY COURSE TYPE	21
ENROLLMENT BY INTERNET	21
COLLEGE DATA	22

STUDEN	T DATA	23
ENRO	LLMENT BY UNDUPLICATED HEADCOUNT – 2019 ALL FALL SEMESTERS	23
ENRO	LLMENT BY TERM CERTIFIED UNDUPLICATED HEADCOUNT	24
ANNU	ALIZED UNDUPLICATED HEADCOUNT	24
DUAL	ENROLLMENT 2018-2019	25
TDCJ I	FALL 2018 & FALL 2019 ENROLLMENT	25
STUDEN	T CHARACTERISTICS	26
FALL F	RACE/ETHNICITY AND TUITION TRENDS OF ALL STUDENTS	27
CONTAC	T HOURS - CERTIFIED	28
DEGREE	S AND CERTIFICATES	29
CONTIN	UING EDUCATION WORKFORCE DEVELOPMENT	30
CEWD	EXECUTIVE SUMMARY	30
CEWD	STUDENT ENROLLMENT	30
CEWD	STUDENT DEMOGRAPHICS	31
CEWD	CERTIFIED CONTACT HOURS	33
CEWD	FINANCIAL AID	33
STUDEN	T SERVICES	34
OFFIC	E OF ACADEMIC ADVISING	34
TESTII	NG CENTER	35
FINAN	ICIAL ASSISTANCE	36
STUD	ENT RECORDS	37
LIBRA	RY	38
OFFIC	E OF STUDENT ACTIVITIES	39
PERSON	NEL	41
EEO P	OLICY STATEMENT	41
DEMO	OGRAPHICS OF FACULTY AND STAFF, 2018-19	41
TEXAS COI	MMUNITY COLLEGE TAX AND CONTACT HOURS INFORMATION 2018-19	42
SOLIBORS		/12

PREFACE

The **Alvin Community College Annual Report – College Data** is intended to serve as a single, easily accessible source of information about the College.

This document is the successor to the Fact Book and marks the 36th year of student and college data being compiled into a single narrative. The document is organized in three sections: Fall student data, the institutional profile, and College data over time. This report continues to evolve while continuing to be a significant source of information about the College.

The report is developed by the Office of Institutional Effectiveness and Research and is updated annually in the Fall semester.

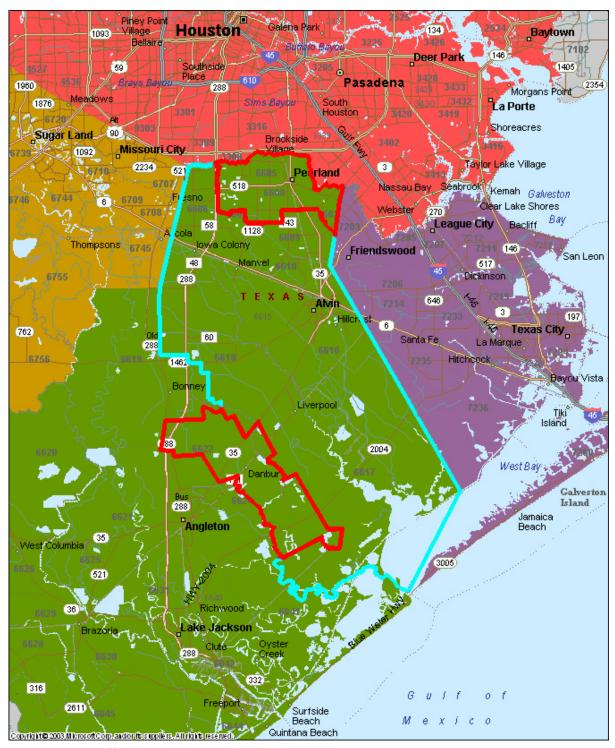
GENERAL DESCRIPTION

The Alvin Community College District includes 421.8 square miles and covers approximately the eastern third of Brazoria County. Major transportation corridors are: 288 corridor, Highway 6, running WNW (toward San Antonio) and ESE (toward Texas City); and Highway 35, running north to Houston and south toward Angleton and Freeport. A significant geographical feature is Chocolate Bayou, which runs nearly the length of the District. Major cities within the district service area are Alvin, Danbury, Manvel, and Pearland, Texas.

Brazoria County is a Gulf Coast county, the seat of which is located in Angleton. Geographically, the area is a coastal plain, which is interlaced with numerous lakes, rivers, and bayous. The county's economy rests on agriculture, healthcare, oil and gas production, and petrochemical manufacturing.

There are 16 buildings on the main campus of Alvin Community College. It is situated on 114 acres of land between Hwy 35 Bypass and Mustang Road in Alvin.

MAP OF ALVIN COMMUNITY COLLEGE DISTRICT AND SERVICE AREA



Each county is a different color.

The District is denoted by a blue line and the service area is denoted by a red line.

INSTITUTIONAL PROFILE

INSTITUTIONAL PROFILE

ALVIN COMMUNITY COLLEGE HISTORY

The Alvin Community College District was approved by the qualified voters of the Alvin Independent School District on November 2, 1948. From its inception until the 1971-72 academic year, the College was administered by officials of the Alvin Independent School District. The 1971-72 academic year marked the beginning of a new era in the history of Alvin Community College. A separate administration, tax district, and college board were established to assume the management, control, and operation of a newly created Alvin Junior College District.

Initially, when the College and public schools were in the same system, the College was part of Alvin High School. The first classes began on September 12, 1949, in facilities which grouped grades 11 through 14 in one building and which placed Alvin under a system known as the 6-4-4 plan. One of the more important changes in the program of Alvin Community College was the building of a separate physical plant for academic work at the college level and dropping of the 6-4-4 plan in favor of a 6-3-3-2 arrangement. The college program was strengthened by additional facilities, by an enlarged faculty, and by successfully meeting the standards of the Southern Association of Colleges and Secondary Schools (1959). Alvin Community College moved to its present campus in the summer session of 1963.

ACC first offered TDCJ courses in 1965, and 90 students enrolled. Although enrollment can fluctuate substantially from one year to the next, these changes seem to result from internal conditions at the units and revisions of TDCJ policies and procedures. Alvin Community College provides postsecondary educational services to incarcerated students in the following TDCJ units: Clemens, Jester III, Jester IV, Ramsey I, and Stringfellow. Programs offered at TDCJ are also impacted by state and national budget changes. ACC offers the following certifications and degree plans in the TDCJ units: Culinary Arts, in General Studies, Human Services, Industrial Design, Management, Computer Information Technology – Programming. ACC also offers an Automotive Technology Certificate at TDCJ.

By a vote of both the original district and voters of adjoining territories, the college district was enlarged to nearly twice its geographical size in 1974. Then, in the spring of 1975, an \$8 million bond issue was approved, providing funds for the facilities necessary to meet an expanding enrollment. In 1998 the College expanded into its service area with the establishment of the Pearland Center in the former C.J. Harris Elementary School in Pearland. The Pearland Center was closed in 2013 and the campus was sold in 2016. In 2005, a \$19.9-million-dollar bond issue was approved, providing funds for a new science/health science building to meet the needs of expanding health programs, to provide relief for overcrowded classrooms, and to update technology and simulation labs.

ACC began to offer some courses for Dual Enrollment in 2004. Receiving accreditation approval from SACSCOC in 2007, the College began offering 50% or more of degree offerings through dual enrollment. Currently ACC offers dual enrollment courses at the following locations: Alvin

High School, Danbury High School, Glenda Dawson High School, JB Hensler, Manvel High School, Pearland High School, Shadow Creek High School, and Turner High School.

In 2016, the college was named a Hispanic Serving Institution (HIS) by the U.S. Department of Education. The college also received a \$3.8 million HSI grant to expand its offerings in Science, Technology, Engineering and Math fields. That same year, the college was one of 67 pilot colleges in the United States to be named part of the Second Chance Pell program, which offers scholarship assistance for incarcerated students.

The enrollment of Alvin Community College has grown from 134 students in 1949 to almost 6,000. During this period of growth, Alvin Community College has had six presidents.

Mr. A.G. Welch	1949-1954	Dr. T.V. Jenkins	1971-1976
Dr. A.B. Templeton	1954-1964	Dr. A. Rodney Allbright	1976-2014
Mr. D.P. O'Quinn	1964-1971	Dr. Christal M. Albrecht	2014-present

BOARD OF REGENTS

Number of Regents: Nine

Term of Service on Board: Six years (consecutive terms are allowed)

Selection of Regents: Majority vote of District residents. Regents are selected in biennial

elections held in even numbered years.

Regular Meetings: Monthly

Board Officers: Chairman, Vice Chairman, Secretary

General Board Responsibility: The Board of Regents derives its legal status from the Texas Constitution and the State Legislature. In discharging its duties, the Board functions in accordance with applicable state and federal statutes, controlling court decisions, and applicable regulations promulgated pursuant to statute by state and federal agencies. Opinions of the Attorney General shall be used for guidance and interpretation of applicable law. The College Board shall constitute a body corporate and shall govern the community college district. The Board of Regents shall establish policy for the operation of affairs of the college in such a manner as will accomplish the efficient objectives and purposes of higher education for which the college district was created.

2018-2019 Regents:

Mike Pyburn, Chairman Term Expires – May 2020

'Bel Sanchez, Vice Chair Term Expires – May 2024

Jody Droege, Secretary Term Expires – May 2020

Dr. Jim Crumm Kam Marvel

Term Expires – May 2024 Term Expires – May 2024

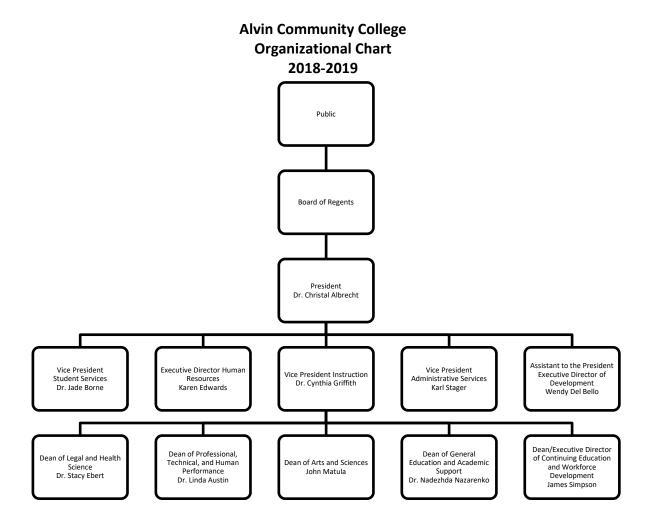
Dr. Patty Hertenberger Roger Stuksa

Term Expires – May 2022 Term Expires – May 2022

Cheryl Knape Andy Tacquard

Term Expires – May 2020 Term Expires – May 2022

ORGANIZATIONAL STRUCTURE



MISSION, VISION AND PURPOSE

Mission Statement:

Alvin Community College exists to improve the lives of its constituents by providing affordable, accessible, high quality and innovative academic, technical and cultural educational opportunities for the diverse communities it serves.

Vision Statement:

As a premier college that provides high-quality academic, technical and cultural programs, Alvin Community College's focus will be to promote student success, enhance quality of life and support economic development.

Purpose Statement:

In addition to the goals described above, Alvin Community College subscribes to the purpose of the public community college as outlined in Section 130.003 of the <u>Texas Education Code</u>. The purpose of each public community college shall be to provide:

- 1. Technical programs up to two years in length leading to associate degrees or certificates;
- Vocational programs leading directly to employment in semi-skilled and skilled occupations;
- 3. Freshman and sophomore courses in arts and sciences;
- 4. Continuing adult education programs for occupational or cultural upgrading;
- 5. Compensatory education programs designed to fulfill the commitment of an admissions policy allowing enrollment of disadvantaged students;
- 6. A continuing program of counseling and guidance designed to assist students in achieving their individual educational goals;
- 7. Workforce development programs designed to meet local and statewide needs;
- 8. Adult literacy and other basic skills programs for adults; and
- Such other purposes as may be prescribed by the Texas Higher Education Coordinating Board or local governing boards in the best interest of post-secondary education in Texas.

STRATEGIC PLAN 2016-2021 BREAKTHROUGH STRATEGIC GOALS:

- **#1** Alvin Community College will develop itself as an evidence-based, data-driven organization to improve organizational efficiency and increase student achievement, completion and success.
- **#2** Alvin Community College will plan and develop a campus in the vicinity of the west side of the college taxing district, and address facilities' needs and technology update for existing campus.
- **#3** Alvin Community College will develop branding that will be an effective representation of the institution and its mission, and will be used to market the college.
- **#4** Alvin Community College will develop programs and partnerships to meet employment needs of the community.
- **#5** Alvin Community College will maximize the acquisition of revenue, taking into consideration the interest and values of all stakeholders, and allocate them efficiently to the highest and best value for the institution.
- **#6** Alvin Community College will strengthen its human resources' capacity to promote a strategically-staffed and nimble organization that embraces change, supports open communication, and provides for ongoing professional development.

ACCREDITATION:

Alvin Community College is a public community college in Brazoria County, Texas. The College provides educational opportunities in workforce training, academics, technical fields, adult basic education, and personal development.

Alvin Community College is accredited by the Southern Association of Colleges and Schools Commission on Colleges (SACSCOC) to award associate degrees and certificates.

Contact the Southern Association of Colleges and Schools Commission on Colleges for questions about the accreditation of Alvin Community College:

Southern Association of Colleges and Schools Commission on Colleges (SACSCOC) 1866 Southern Lane
Decatur, Georgia 30033-4907
404-679-4500

GENERAL INFORMATION

Degrees Granted:

- Associate of Arts
- Associate of Science
- Associate of Applied Science
- Associate of Arts in Teaching

Certificates Granted:

- Certificate One Less than one-year Programs
- Certificate Two One-year Programs
- Advanced Technical Certificate Enhanced Skills Programs

Divisions:

- Arts and Sciences
- General Education and Academic Support
- Legal and Health Sciences
- Professional, Technical, and Human Performance
- Continuing Education

Member:

- ACEN Accreditation Commission for Education in Nursing
- AACRAO American Association of Collegiate Registrars and Admissions Officers
- American Association of Community Colleges
- Association of Community College Trustees
- Association of Higher Education and Disabilities
- Association of Title IX Administrators
- CAAHEP Commission on Accreditation of Allied Health Education Programs
- CoAEMSP Committee on Accreditation of Educational Programs for the EMS
- CoARC Commission on Accreditation for Respiratory Care
- CoA-NDT Committee on Accreditation for Neurodiagnostic Technology
- CoA-PSG Committee on Accreditation for Polysomnographic Technology
- Ellucian Texas State Reporting Solutions Team
- FCC Federal Communications Commission
- Gulf Coast Intercollegiate Honors Council
- Houston Guided Pathways to Success (GPS)
- JBCC Judicial Branch Certification Commission
- JRC-DMS Joint Review Committee for Diagnostic Medical Sonography
- NAPTA North America Process Technology Alliance
- NASFAA National Association of Student Financial Aid Administrators
- NAFSA: Association of International Educators
- National Council for Workforce Education

- National Institute for Staff and Organizational Development
- National Junior College Athletic Association
- NCRC National Certification Reciprocity Consortium
- Region XIV Athletic Conference
- TAP Texas Addiction Professional
- TBON Texas Board of Nursing
- TCOLE Texas Commission on Law Enforcement
- Texas Association Against Sexual Assault
- Texas Association of College Technical Educators
- Texas Association of Collegiate Registrars and Admissions Officers (TACRAO)
- Texas Association of Collegiate Veteran Program Officials
- Texas Association of Community Colleges
- Texas Community College Teachers Association
- Texas Counseling Association
- Texas Department of Family & Protective Services (License)
- Texas State Department of Health Services
- TSSB Texas Skills Standards Board

ALVIN COMMUNITY COLLEGE FOUNDATION, INC.

The Alvin Community College Foundation was established to support the College and its educational mission. Incorporated in 1974 under Texas law as a 501(c)(3) non-profit corporation, the Foundation is an independent entity that can receive donations and bequests. The foundation also sponsors projects that support student scholarships, faculty development, Innovative Grants, cultural events, and other advancement programs for the College.

The Foundation is organized to aid the College in two major areas: scholarships for students, and support of programs at ACC. In addition, the Foundation is continually seeking ways to assist the college and community through special projects.

All contributions and donations to the Foundation are tax-deductible, to the extent of the law. Donations and gifts from individuals or corporations are solicited for any ongoing program or for new programs which will benefit students and community citizens. The Foundation also accepts bequests and scholarships established as memorials.

Donors have the option of specifying whether their gifts will be for restricted or unrestricted use. Restricted gifts are designated by the donor for a specific purpose such as the Student Scholarship Fund. Unrestricted gifts become part of the Foundation's General Fund and are utilized for those purposes which the Foundation Directors deem the worthiest.

For the 2018-2019 year, David Jircik is President of the Foundation, and Shirley Brothers is Vice President. Other officers are Dr. Christal M. Albrecht, Secretary; Joel Marin, Treasurer; and Wendy Del Bello, Executive Director. Dr. Jim Crumm is immediate Past President of the organization.

Foundation Board Members include Michele Adams, Brenda Brown, Delores McKenzie Calhoun, Donna Coneley, Michael A. Culling, Julie Pyburn, Jody Droege, Chad Dudley, Debra Fontenot, Richard "Jay" Hawkins, Rachel de Jongh Collins, Terri Helpenstill, Barbara Lewis, Melinda Moore, Sheila Olson, Yvette Reyes-Hall, Matt Rickaway, Brenda Schibi, Jarrod Smith, Doyle Swindell, Freddie Thompson, Fernando Valdes, and Brenda Weber.

The Foundation's last audit was completed for the year ending August 31, 2017.

ALVIN COMMUNITY COLLEGE

Type: Public Comprehensive Community College

Headcount: Academic and Technical – (certified, unduplicated)

Fall 2018	5,645
Spring 2019	5,233
Summer 2019	2,683
Fall 2019	5,985

Headcount: Continuing Education – (annual, unduplicated)

2017-2018	781
2018-2019	637

Faculty: Fall 2018 112 Full-time Academic and Technical Faculty positions

Fall 2019 114 Full-time Academic and Technical Faculty positions

Finances: 2018-2019 Operating Budget = \$32,922,206

2019-2020 Operating Budget = \$34,553,568

FALL 2019 STUDENT DATA

FALL 2019 STUDENT DATA



55%

of ACC's students are female.



69%

of ACC's students are 21 years old and younger.



51%

of ACC's students live Out-of-District



75%

of ACC's students are Part-Time



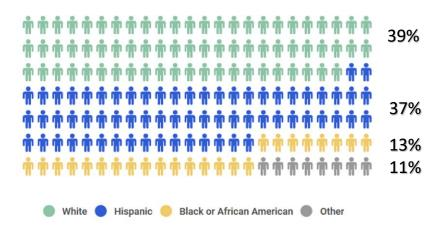
39%

of ACC's students are Dual Enrolled.



35%

of ACC's students are new to the college.



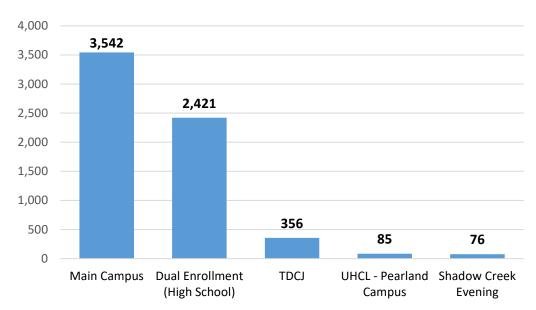
STUDENT CHARACTERISTICS

(All Terms as of October 9, 2019 from Zogotech)

Fall 2019 certified headcount: 5,985

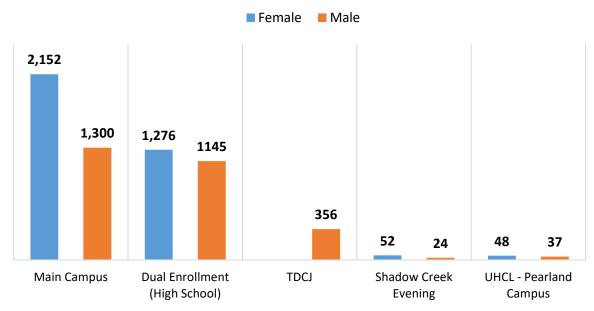
Fall 2019 All Terms headcount: 6,180

ENROLLMENT BY LOCATION – UNDUPLICATED, FALL 2019 ALL TERMS



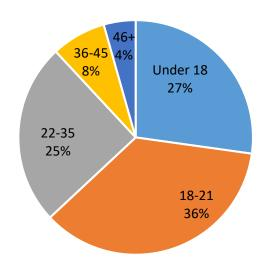
Main Campus category includes internet and hybrid enrollments.

ENROLLMENT BY GENDER - UNDUPLICATED, FALL 2019 ALL TERMS

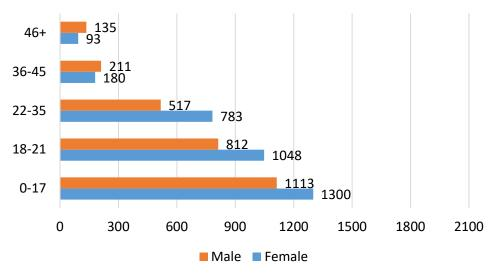


Students are counted in each location they are enrolled in which allows for some duplication.

ENROLLMENT BY AGE - FALL 2019 ALL TERMS

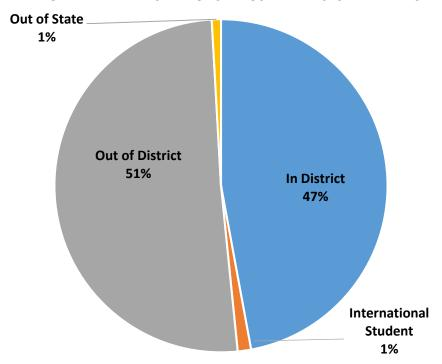


ENROLLMENT AGE BY GENDER - Fall 2019 All Terms

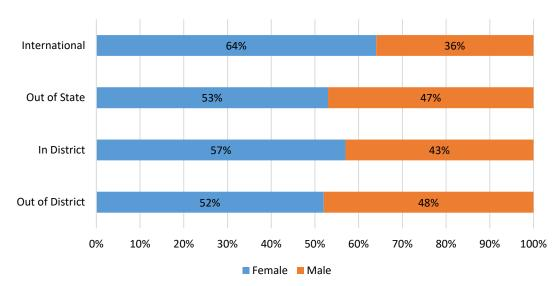


 $Students\ can\ be\ counted\ in\ two\ age\ categories\ if\ they\ have\ a\ birthday\ during\ this\ semester.$

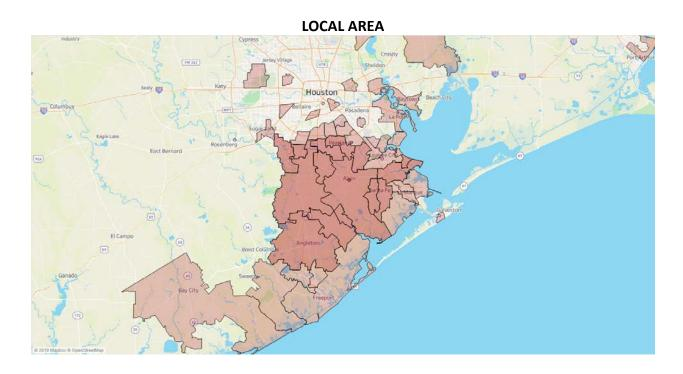
ENROLLMENT BY RESIDENCY STATUS - FALL 2019 ALL TERMS



ENROLLMENT RESIDENCY STATUS BY GENDER- Fall 2019 All Terms



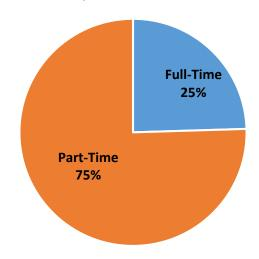
GEOGRAPHICAL LOCATION OF STUDENTS - FALL 2019 ALL TERMS





ENROLLMENT BY GENDER AND STATUS - FALL 2019 ALL TERMS

PART-TIME/FULL-TIME ENROLLMENT

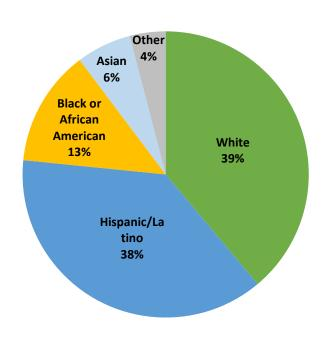


FULL-TIME/PART-TIME ENROLLMENT BY GENDER

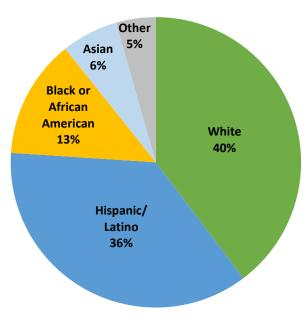


ENROLLMENT BY ETHNICITY - Fall 2019 All Terms

FEMALE

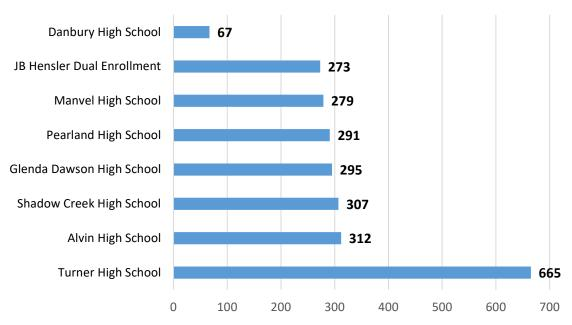






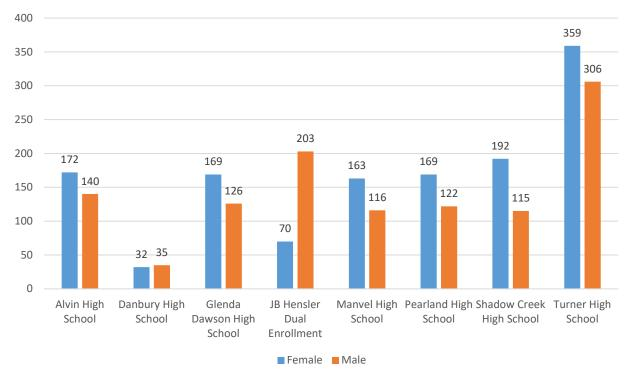
DUAL ENROLLMENT - FALL 2019 ALL TERMS

DUAL ENROLLMENT BY LOCATION

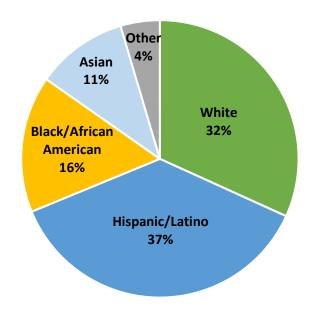


Some students have a location of JB Hensler and another school due to enrollments.

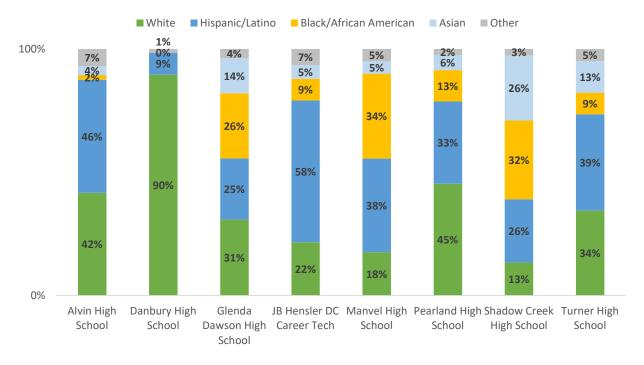
DUAL ENROLLMENT BY GENDER



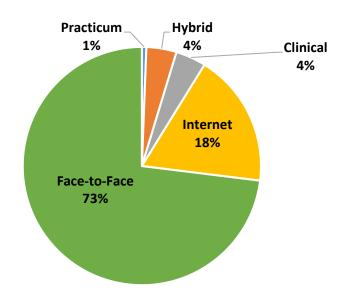
DUAL ENROLLMENT BY ETHNICITY - FALL 2019 ALL TERMS



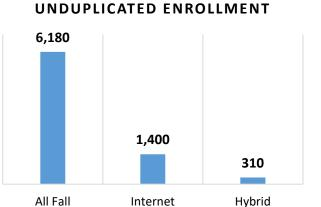
DUAL ENROLLMENT LOCATION BY ETHNICITY BREAKDOWN



ENROLLMENT BY COURSE TYPE - FALL 2019 ALL TERMS

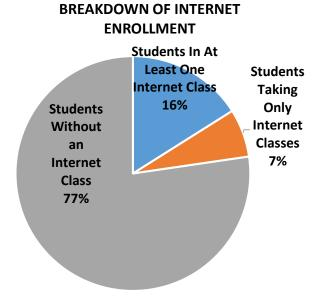


ENROLLMENT BY INTERNET - FALL 2019 ALL TERMS



Internet

Enrollments

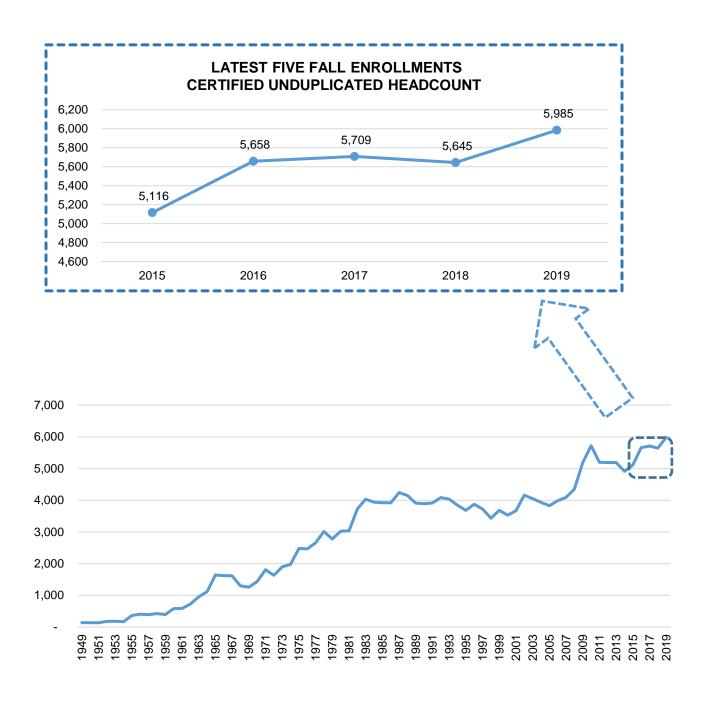


COLLEGE DATA

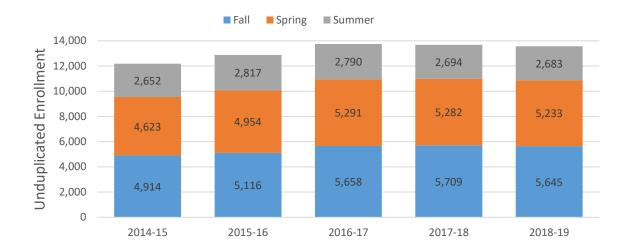
COLLEGE DATA 2018-2019

STUDENT DATA

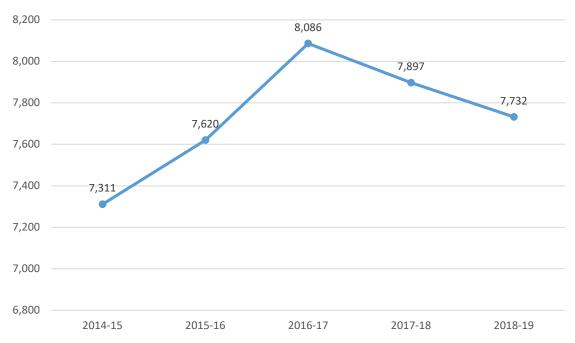
ENROLLMENT BY UNDUPLICATED HEADCOUNT – 2019 ALL FALL SEMESTERS



ENROLLMENT BY TERM CERTIFIED UNDUPLICATED HEADCOUNT



ANNUALIZED UNDUPLICATED HEADCOUNT



Source: Zogotech

DUAL ENROLLMENT 2018-2019

Locations	Dual Enrollment (Fall 18)	Dual Enrollment (Spring 19)	Dual Enrollment (Summer 19)	Unduplicated Annual Total
Alvin High School	298	285		314
Danbury High School	51	48		54
Glenda Dawson High School	186	164		195
JB Hensler Career Tech	214	192		217
Manvel High School	213	218		241
Pearland High School	203	185		214
Shadow Creek High School	252	251	242	469
Turner College & Career High School	654	630	186	733
TOTAL	2,004	1,904	428	2,267

Dual Enrollment is unduplicated by location by semester.

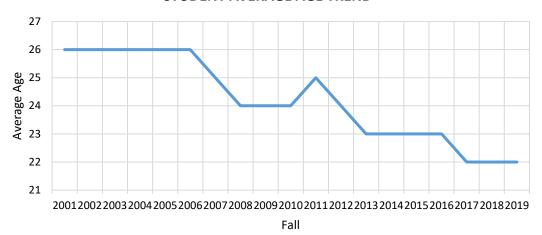
TDCJ FALL 2018 & FALL 2019 ENROLLMENT

Location		2018 Fall Unduplicated	2019 Fall Unduplicated	% Growth
	Clemens Unit	42	41	-2.4%
	Jester 3 Unit	92	103	12.0%
TDG	Jester 4 Unit	10	14	40.0%
TDCJ	Ramsey Unit	113	139	23.0%
	Stringfellow Unit	83	72	-13.3%
	TOTAL	340	369	8.5%

Source: Location based on same day (Zogotech)

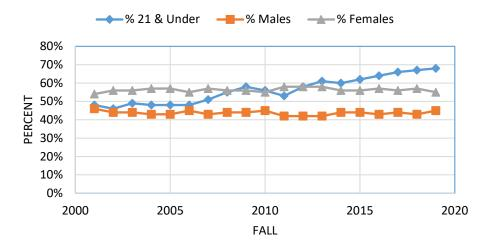
STUDENT CHARACTERISTICS

STUDENT AVERAGE AGE TREND



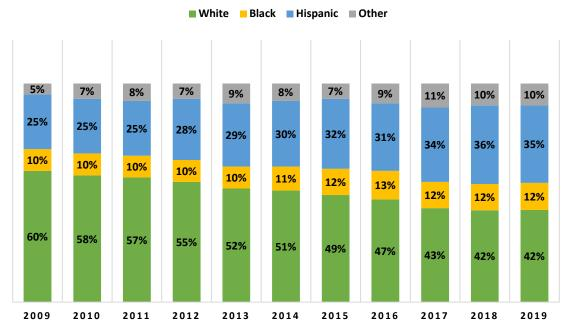
Source: Zogotech

STUDENT AGE AND GENDER TRENDS



Source: Zogotech

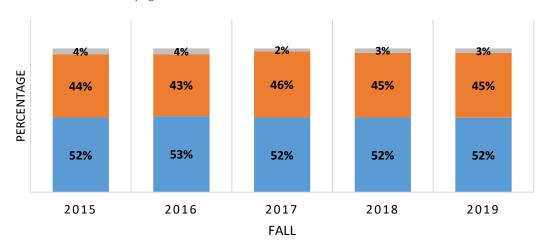
FALL RACE/ETHNICITY AND TUITION TRENDS OF ALL STUDENTS



Source: Zogotech

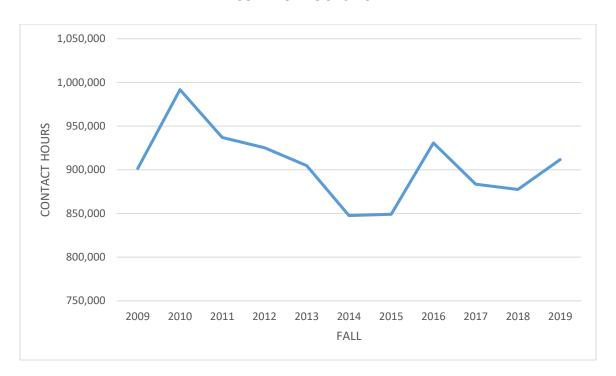
TUITION TRENDS OF ALL STUDENTS PERCENT OF STUDENT TUITION

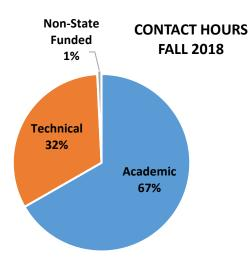
- ■% Of Students Other (Out-of-State, HB1403, exemption, non-resident but granted exemption)
- % Of Students Paying In-District Tuition
- % Of Students Paying Out-District Tuition

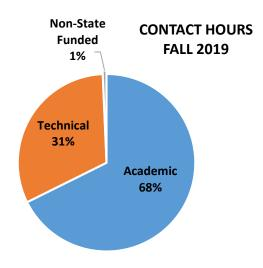


Source: Zogotech

CONTACT HOURS - CERTIFIED

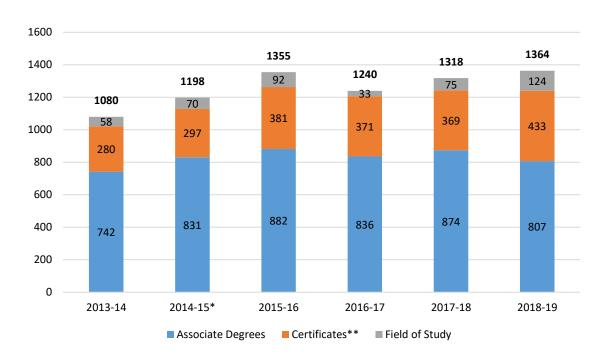






DEGREES AND CERTIFICATES

FIVE-YEAR TREND OF TOTAL AWARDS EARNED



^{*} The increase for this year may be attributed to the initiative of the college reviewing and awarding any students who were eligible to receive an award who were eligible though auto-awarding.

Source: Zogotech 10/10/19

^{**}Includes Certificates + Advanced Technology Certificates.

CONTINUING EDUCATION WORKFORCE DEVELOPMENT (CEWD)

CEWD EXECUTIVE SUMMARY

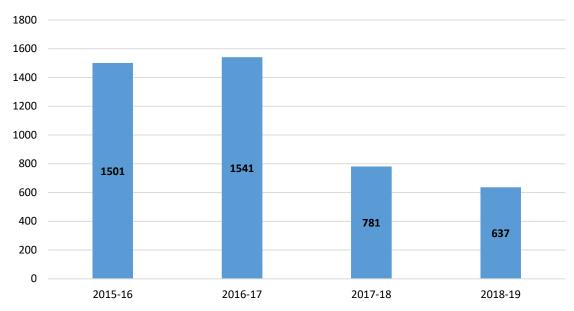
The mission of CEWD is to provide courses that incorporate current and new technical courses, training partnerships with business and industry, and other opportunities for individuals to acquire and upgrade skills or seek personal enrichment.

A variety of course are offered that allow our students to further or begin new careers in a number of fields including health care, professional services, industrial arts and more. In addition to career training, Alvin and the surrounding communities are offered the opportunity to be life-long learners in our personal enrichment and senior programs.

With the ever-changing economy and the rapid growth of Alvin Community College's district and service area, CEWD is in constant transition. From marketing, to offerings, to community interaction and the need to be responsive to business and industry, CEWD is changing surrounding communities.

CEWD STUDENT ENROLLMENT

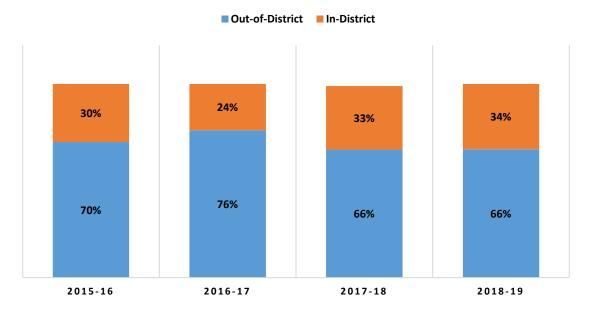
CEWD UNDUPLICATED ENROLLMENTS



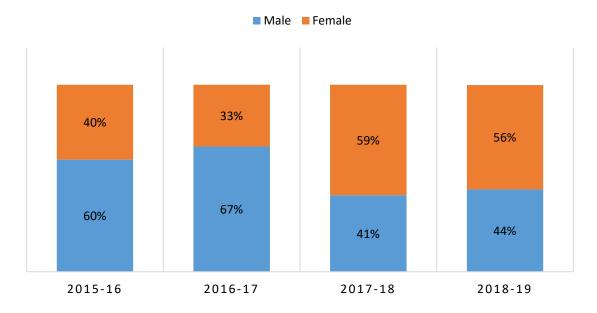
Source: ACC CEWD Department

CEWD STUDENT DEMOGRAPHICS

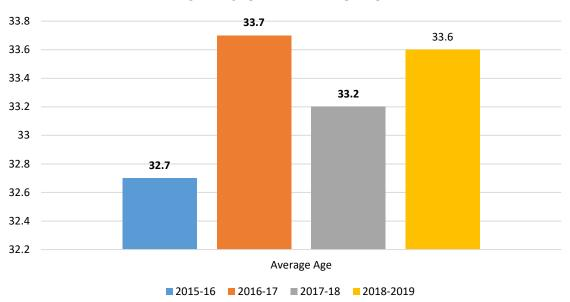
IN-DISTRICT/OUT-OF-DISTRICT



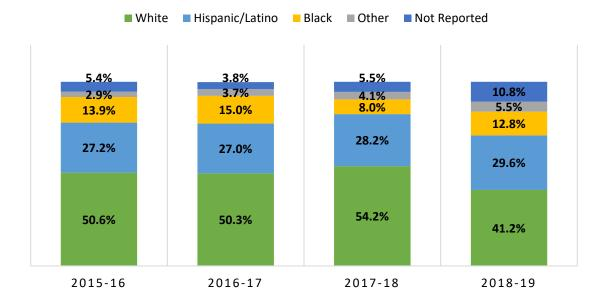
CEWD GENDER DISTRIBUTION



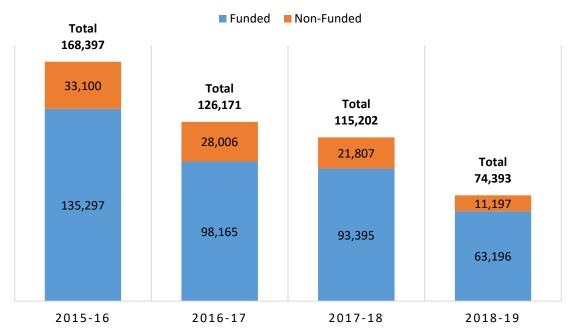
CEWD STUDENT AVERAGE AGE



CEWD ETHNIC & RACE DISTRIBUTION



CEWD CERTIFIED CONTACT HOURS



Source: THECB Accountability System, CBM Reports, and CEWD`

CEWD FINANCIAL AID

CEWD FINANCIAL AID AWARDED



Source: ACC CEWD Department

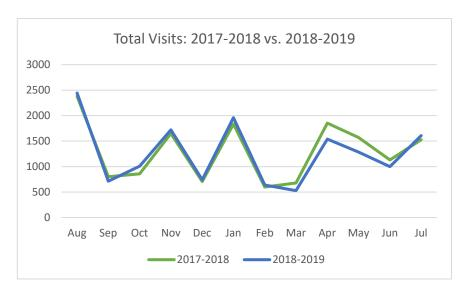
STUDENT SERVICES

OFFICE OF ACADEMIC ADVISING

The mission statement for the staff in the Office of Academic Advising is "Serving Students to Promote Success." Below are some statistics relating to how the Office of Admissions and Academic Advising served students during the 2017-18 academic year. A total of 15,185 advising sessions were completed.

2018-2019 Advising Sessions

Academic	Number		
Year	of		
	Sign-Ins		
August	2,444		
September	714		
October	1,009		
November	1,722		
December	741		
January	1,960		
February	636		
March	528		
April	1,540		
May	1,285		
June	998		
July	1,608		
TOTAL	15,185		



TESTING CENTER

Name of Test	Number of Tests Administered 2015-2016	Number of Tests Administered 2016-2017	Number of Tests Administered 2017-2018	Number of Tests Administered 2018-2019
TSI Assessment	12,003	15,733	13,685	14,186
HESI	2,461	2,410	1,655	1,810
GED	830	392	225	250
Nursing A&P Exam	24	15	29	9
Correspondence Test	110	92	65	84
CLEP	75	71	70	101
USA Ultrasound	n/a	n/a	n/a	46
TOTAL	15,503	18,713	15,729	16,486

The ACC Testing Center provides the following testing services:

- TSI Assessment (Texas Success Initiative)
- The HESI A2 Exam (Nursing/Allied Health)
- High School Equivalency Exam (HSE)
- CLEP (College Level Examination Program)
- Correspondence Testing (testing proctored for other institutions of education)
- National League for Nursing (NLN) Anatomy & Physiology and Microbiology exams
- Instructor Initiated Testing
- Additional specialized testing.

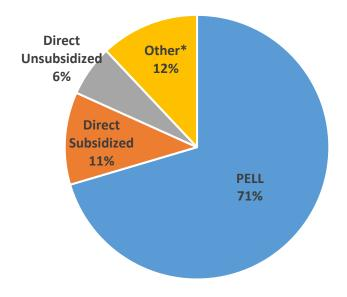
FINANCIAL ASSISTANCE

The student financial aid program at Alvin Community College aims to provide financial assistance to eligible students to help meet college expenses. Financial aid is awarded in the form of scholarships, grants, loans, and/or work study according to financial need, academic grades, and academic load.

FINANCIAL ASSISTANCE AND LOAN

Type of Assistance	2015-2016 Total Financial Assistance	2016-2017 Total Financial Assistance	2017-2018 Total Financial Assistance	2018-2019 Total Financial Assistance
PELL	\$3,069,042	\$3,565,919	\$3,572,003	\$3,804,299
SEOG	\$126,223	\$74,849	\$144,360	\$175,147
TPEG	\$229,488	\$438,389	\$195,140	\$130,917
Federal Work Study	\$73,793	\$74,080	\$66,179	\$55,055
Texas Work Study	\$11,917	\$11,917	\$10,045	\$10,440
Texas Educational Opportunity Grant	\$196,920	\$167,382	\$144,810	\$185,361
Direct Subsidized	\$1,073,907	\$885,352	\$633,061	\$611,337
Direct Unsubsidized	\$310,828	\$445,195	\$347,653	\$336,944
Direct Parent PLUS				\$4,312
Alternative Loans	\$187,883	\$141,169	\$139,256	\$88,422
Total	\$5,280,001	\$5,804,252	\$5,252,507	\$5,402,234

2018-2019 FINANCIAL ASSISTANCE



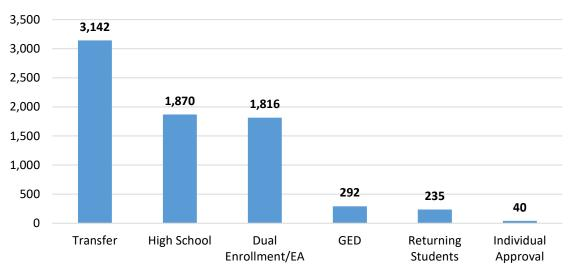
^{*}Other includes SEOG, TPEG, Federal Work Study, Texas Work Study, Texas Grant, Texas Educational Opportunity Grant, Parent PLUS, and Alternative Loans.

STUDENT RECORDS

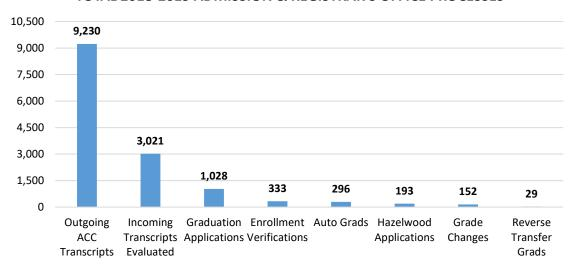
The Admissions and Registrar's Office, supervised by the Registrar, is the custodian of student records. Below are some statistics related to the work completed in the Admissions and Registrar's Office during 2018 Fall, 2019 Spring and 2019 Summer.

The Admissions and Registrar's Office processed 7,420 admission applications and pertinent documents to include high school transcripts, dual credit and GED graduate applications, transfer admissions, returning students, and individual approval for 2018 Fall, 2019 Spring and 2019 Summer.

2018-2019 ADMISSION APPLICATIONS & DOCUMENT PROCCESSING



TOTAL 2018-2019 ADMISSION & REGISTRAR'S OFFICE PROCESSES



Source: Registrar's Office

LIBRARY

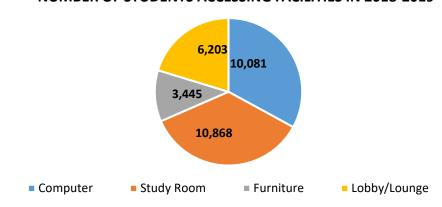
The Alvin Community College Library is dedicated to providing information access to students, faculty, staff and community members. The ACC Library offers:

- In class bibliographic, research and informatics instruction
- Citation assistance
- 11,560 books, 196,0000 E-books, 119 databases
- Expanding research capabilities and access to digital books
- Comfortable study areas with private study room
- 24-hour electronic database accessibility and research help and training

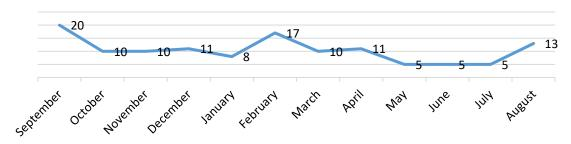
LIBRARY STATISTICS FOR 2018-2019

- 28 Periodical Subscriptions
- 782 Books Circulated
- 14 Orientations/Tours
- 243 Students Served in Tours/Orientations
- 44,425 Database sessions
- 3,362 Reference Questions
- 11,056 books in the collection

NUMBER OF STUDENTS ACCESSING FACILITIES IN 2018-2019



AVERAGE STUDENTS SERVED PER HOUR IN 2018-2019



Source: Library

OFFICE OF STUDENT ACTIVITIES

The Office of Student Activities plans and implements extra-curricular activities that enrich campus life, develop well-rounded individuals, and enhance students' identification with the institution. Listed below are some of the activities for the 2018-2019 academic year:

EVENTS

- An Evening of Big Band (co-sponsored with the Music Department)
- Blood Drives / Testing
- Canvas Creations
- Constitution Day
- Cultural Events (Hispanic Heritage Month, Black History Month, Women's History Month)
- Decorate a Mug
- Drug and Alcohol Awareness Week (fall and spring)
- ELT Barbecue for Students
- Fall Festival
- Finals Survival Study Packs
- Karaoke Party
- Karaoke Party's / Art Creations
- Laser Tag
- Mental Health Awareness Week
- New Student Orientation
- Pre-Finals Brunch
- President's Day Trivia
- President's Forum
- Rec Sports Events (Dodgeball, Volleyball, Zumba, Kickball., Indoor Soccer)
- Sexual Assault Awareness Month (multiple events)
- Splash Week A Week of Welcome Events
- Student Involvement Fair
- Student Success Series
- The Clothesline Project
- Veteran's Week
- Voter Registration Drive
- Women's Conference
- Women's Self-Defense Training
- World Suicide Prevention Week

STUDENT PROGRAMS AND FACILITIES

The Office of Student Activities operates and maintains a game room featuring a variety of games and activities available for student use. The game room features two pool tables, a ping

pong table, foosball and multiple video game systems. It is open daily and may be utilized by students with a current ACC ID.

Alvin Community College has over 20 different student clubs and organizations. Information about these can be found in The POD/Life at ACC/Club Listings.

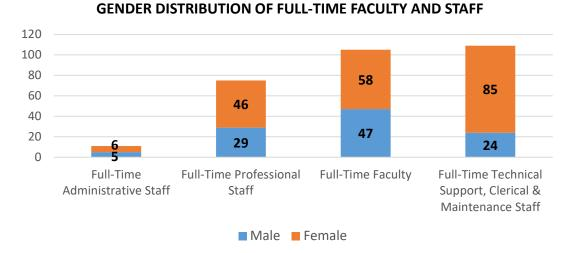
Students may also obtain their ACC student ID by visiting the Office of Student Activities in the Student Center (E124).

PERSONNEL

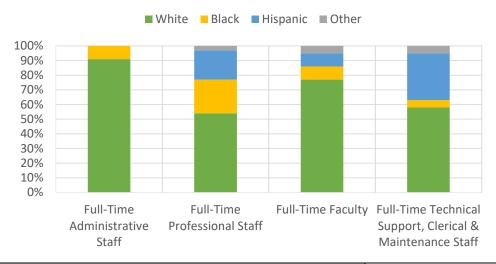
EEO POLICY STATEMENT

Alvin Community College is an equal opportunity institution and does not discriminate against anyone on the basis of race, religion, color, sex, pregnancy, gender equity, sexual orientation, parental status, national origin, age, disability, family medical history or genetic information, political affiliation, military service or veteran's status.

DEMOGRAPHICS OF FACULTY AND STAFF, 2018-19



RACIAL/ETHNIC DISTRIBUTION OF FULL-TIME FACULTY AND STAFF



AVERAGE NUMBER OF YEARS AT ACC FOR FULL-TIME FACULTY	12 years
AVERAGE NUMBER OF YEARS AT ACC FOR FULL-TIME STAFF	11 years

Source: Ellucian

TEXAS COMMUNITY COLLEGE TAX AND CONTACT HOURS INFORMATION 2018-19

The Texas Association of Community College oversees the collection and publication of the tax data. As of the publication date of this report, the data was not available for the 2018-2019 year. Included here is the 2017-2018 reported numbers.

	Sorted by:				
Order	College	Valuation	Tax Rate	Estimated FY	2016-17 Funded
		115 050 000 715	0.1.10150	2018 Levy	Contact Hours
1	Alamo	146,053,800,746	0.149150	217,839,244	19,343,496
2	Alvin	9,370,102,333	0.1807500	16,936,460	2,276,488
3	Amarillo*	12,914,679,011	0.25750	28,608,228	3,762,381
4	Angelina	4,120,465,247			1,927,248
5	Austin	197,942,073,469	0.10080	199,525,610	13,731,730
6	Blinn	2,649,771,965	0.06010	1,592,513	7,563,248
7	Brazosport	7,513,900,186	0.3032490	22,785,827	1,550,532
8	Central Texas	9,759,935,669	0.13990	13,654,150	4,754,444
9	Cisco	452,820,120	0.2000	905,640	1,349,280
10	Clarendon*	221,999,746	0.3011490	1,345,074	688,652
11	Coastal Bend	1,484,978,244	0.19570	2,906,102	1,935,904
12	College of the Mainland	10,505,593,484	0.2167910	22,775,181	1,661,208
13	Collin	125,262,578,238	0.079810	99,972,064	11,260,862
14	Dallas	228,748,604,264	0.1242380	284,192,691	27,091,277
15	Del Mar	26,119,893,084	0.2591630	67,693,099	4,660,913
16	El Paso	41,101,169,398	0.1416380	58,214,874	9,838,016
17	Frank Phillips*	1,116,132,040	0.256	2,455,490	594,484
18	Galveston	7,614,870,215	0.16661880	12,687,805	1,006,672
19	Grayson	9,569,767,740	0.18120	17,340,419	1,869,280
20	Hill	1,644,854,398	0.0901830	1,483,379	1,846,949
21	Houston	200,293,148,122	0.1002630	200,819,919	20,742,168
22	Howard	2,944,420,049	0.3142850	9,253,871	1,390,236
23	Kilgore	3,645,512,324	0.1750	6,379,647	2,529,858
24	Laredo	13,249,895,497	0.3380510	44,791,404	3,061,968
25	Lee	11,576,432,163	0.25040	28,987,386	3,081,895
26	Lone Star	170,234,835,237	0.10780	183,513,152	25,918,928
27	McLennan	15,990,719,672	0.1503460	24,041,407	3,666,068
28	Midland*	22,851,982,723	0.160250	28,622,108	2,249,232
29	Navarro	3,233,006,446	0.12180	3,937,802	4,071,170
30	North Central Texas*	3,353,426,465	0.17120	4,473,605	3,221,408
31	Northeast Texas	4,035,378,995	0.130	5,245,993	1,295,656
32	Odessa	12,908,617,052	0.206420	26,645,967	2,383,662
33	Panola	3,326,188,520	0.2570	8,548,304	1,339,056
34	Paris	3,322,980,381	0.0850	2,824,533	2,170,852
35	Ranger	129,876,847	0.2236060	290,412	947,488
36	San Jacinto	52,400,000,000	0.1833350	96,067,540	12,184,984
37	South Plains	2,540,327,169	0.3957310	10,052,862	4,076,770
38	South Texas	36,595,441,049	0.1850	67,701,566	12,707,552
39	Southwest Texas	2,994,836,070	0.16520	4,947,469	2,204,160
40	Tarrant	163,247,293,925	0.140060	228,644,160	17,294,089
41	Temple*				1,918,930
42	Texarkana	5,407,780,085	4,608,681,213 0.25035 10,788,602		1,820,372
43	Texas Southmost			1,533,273	
44	Trinity Valley*	12,251,143,955		3,112,856	
45	Tyler	8,898,568,839 0.188540 12,846,204 10,889,231,782 0.1999260 21,770,406		5,040,424	
46	Vernon	10,889,231,782 0.1999260 21,770,406		1,291,238	
		1,157,018,340			
47 48	Victoria Weatherford*	6,976,216,512	0.2170	15,138,390	1,457,984
			11,823,555,583 0.165630 17,119,133		2,340,553
49 50	Western Texas Wharton	2,412,554,600 4,463,622,876	0.3300 0.1355	7,961,430 6,048,209	1,003,216 2,749,888
	Maintenance Tax District. In the cas			0,040,209	4,143,000

 * Indicates a Maintenance Tax District. In the case of a tax rate range, the average was used.

	Sorted by:				
Order	College	Valuation	Tax Rate	Estimated FY	2016-17 Funded
				2018 Levy	Contact Hours
1	Dallas	228,748,604,264	0.1242380	284,192,691	27,091,277
2	Houston	200,293,148,122	0.1002630	200,819,919	20,742,168
3	Austin	197,942,073,469	0.10080	199,525,610	13,731,730
4	Lone Star	170,234,835,237	0.10780	183,513,152	25,918,928
5	Tarrant	163,247,293,925	0.140060	228,644,160	17,294,089
6	Alamo	146,053,800,746	0.149150	217,839,244	19,343,496
7	Collin	125,262,578,238	0.079810	99,972,064	11,260,862
8	San Jacinto	52,400,000,000	0.1833350	96,067,540	12,184,984
9	El Paso	41,101,169,398	0.1416380	58,214,874	9,838,016
10	South Texas	36,595,441,049	0.1850	67,701,566	12,707,552
11	Del Mar	26,119,893,084	0.2591630	67,693,099	4,660,913
12	Midland*	22,851,982,723	0.160250	28,622,108	2,249,232
13	McLennan	15,990,719,672	0.1503460	24,041,407	3,666,068
14	Laredo	13,249,895,497	0.3380510	44,791,404	3,061,968
15	Amarillo*	12,914,679,011	0.25750	28,608,228	3,762,381
16	Odessa	12,908,617,052	0.206420	26,645,967	2,383,662
17	Texas Southmost	12,251,143,955	0.1624070	19,896,715	1,533,273
18	Weatherford*	11,823,555,583	0.165630	17,119,133	2,340,553
19	Lee	11,576,432,163	0.25040	28,987,386	3,081,895
20	Tyler	10,889,231,782	0.1999260	21,770,406	5,040,424
21	College of the Mainland	10,505,593,484	0.2167910	22,775,181	1,661,208
22	Central Texas	9,759,935,669	0.13990	13,654,150	4,754,444
23	Grayson	9,569,767,740	0.18120	17,340,419	1,869,280
24	Alvin	9,370,102,333	0.1807500	16,936,460	2,276,488
25	Trinity Valley*	8,898,568,839	0.188540	12,846,204	3,112,856
26	Galveston	7,614,870,215	0.16661880	12,687,805	1,006,672
27	Brazosport	7,513,900,186	0.3032490	22,785,827	1,550,532
28	Victoria	6,976,216,512	0.2170	15,138,390	1,457,984
29	Texarkana	5,407,780,085	0.1181150	6,387,399	1,820,372
30	Temple*	4,608,681,213	0.25035	10,788,602	1,918,930
31	Wharton	4,463,622,876	0.1355	6,048,209	2,749,888
32	Angelina	4,120,465,247	0.1809920	7,457,712	1,927,248
33	Northeast Texas	4,035,378,995	0.130	5,245,993	1,295,656
34	Kilgore	3,645,512,324	0.130	6,379,647	2,529,858
35	North Central Texas*	3,353,426,465	0.1730	4,473,605	3,221,408
36	Panola	3,326,188,520	0.2570	8,548,304	1,339,056
37	Paris	3,322,980,381	0.0850	2,824,533	2,170,852
38	Navarro	3,233,006,446	0.12180	3,937,802	4,071,170
39	Southwest Texas	2,994,836,070	0.12180	4,947,469	2,204,160
40	Howard		0.3142850	, ,	1,390,236
		2,944,420,049		9,253,871	
41	Blinn South Plains	2,649,771,965	0.06010	1,592,513	7,563,248 4,076,770
		2,540,327,169	0.3957310	10,052,862	· · ·
43	Western Texas Hill	2,412,554,600			1,003,216
		1,644,854,398	0.0901830	1,483,379	1,846,949
45	Coastal Bend	1,484,978,244	0.19570	2,906,102	1,935,904
46	Vernon Frank Phillips*	1,157,018,340	0.2323670	2,688,529	1,291,238
47	Frank Phillips*	1,116,132,040	0.256	2,455,490	594,484
48	Cisco	452,820,120	0.2000	905,640	1,349,280
49	Clarendon*	221,999,746	0.3011490	1,345,074	688,652
50	Ranger Maintenance Tax District. In the case	129,876,847	0.2236060	290,412	947,488

^{*}Indicates a Maintenance Tax District. In the case of a tax rate range, the average was used.

		Sorted by:				
Order	College Valuation		Tax Rate	Estimated FY	2016-17 Funded	
				2018 Levy	Contact Hours	
1	South Plains	2,540,327,169	0.3957310	10,052,862	4,076,770	
2	Laredo	13,249,895,497	0.3380510	44,791,404	3,061,968	
3	Western Texas	2,412,554,600	0.3300	7,961,430	1,003,216	
4	Howard	2,944,420,049	2,944,420,049 0.3142850 9,253,871		1,390,236	
5	Brazosport	7,513,900,186	0.3032490	22,785,827	1,550,532	
6	Clarendon*	221,999,746	0.3011490	1,345,074	688,652	
7	Del Mar	26,119,893,084	0.2591630	67,693,099	4,660,913	
8	Amarillo*	12,914,679,011	0.25750	28,608,228	3,762,381	
9	Panola	3,326,188,520	0.2570	8,548,304	1,339,056	
10	Frank Phillips*	1,116,132,040	0.256	2,455,490	594,484	
11	Lee	11,576,432,163	0.25040	28,987,386	3,081,895	
12	Temple*	4,608,681,213	0.25035	10,788,602	1,918,930	
13	Vernon	1,157,018,340	0.2323670	2,688,529	1,291,238	
14	Ranger	129,876,847	0.2236060	290,412	947,488	
15	Victoria	6,976,216,512	0.2170	15,138,390	1,457,984	
16	College of the Mainland	10,505,593,484	0.2167910	22,775,181	1,661,208	
17	Odessa	12,908,617,052	0.206420	26,645,967	2,383,662	
18	Cisco	452,820,120	0.2000	905,640	1,349,280	
19	Tyler	10,889,231,782	0.1999260	21,770,406	5,040,424	
20	Coastal Bend	1,484,978,244	0.19570	2,906,102	1,935,904	
21	Trinity Valley*	8,898,568,839	0.188540	12,846,204	3,112,856	
22	South Texas	36,595,441,049	0.1850	67,701,566	12,707,552	
23	San Jacinto	52,400,000,000	0.1833350	96,067,540	12,184,984	
24	Grayson	9,569,767,740	0.18120	17,340,419	1,869,280	
25	Angelina	4,120,465,247	0.1809920	7,457,712	1,927,248	
26	Alvin	9,370,102,333	0.1807500	16,936,460	2,276,488	
27	Kilgore	3,645,512,324	0.1750	6,379,647	2,529,858	
28	North Central Texas*	3,353,426,465	0.1730	4,473,605	3,221,408	
29	Galveston	7,614,870,215	0.16661880	12,687,805	1,006,672	
30	Weatherford*		0.165630	17,119,133	2,340,553	
		11,823,555,583		4,947,469		
31	Southwest Texas Texas Southmost	2,994,836,070	0.16520 0.1624070		2,204,160	
33	Midland*	12,251,143,955	0.160250	19,896,715	1,533,273 2,249,232	
34	McLennan	22,851,982,723 15,990,719,672	0.1503460	28,622,108		
35	Alamo			24,041,407	3,666,068	
		146,053,800,746	0.149150	217,839,244	19,343,496	
36	El Paso	41,101,169,398	0.1416380 0.140060	58,214,874	9,838,016 17,294,089	
37	Tarrant	163,247,293,925		228,644,160		
38	Central Texas	9,759,935,669	0.13990	13,654,150	4,754,444	
39	Wharton	4,463,622,876	0.1355	6,048,209	2,749,888	
40	Northeast Texas	4,035,378,995	0.130	5,245,993	1,295,656	
41	Dallas	228,748,604,264	0.1242380	284,192,691	27,091,277	
42	Navarro	3,233,006,446	0.12180	3,937,802	4,071,170	
43	Texarkana			6,387,399	1,820,372	
44	Lone Star	170,234,835,237	0.10780	183,513,152 199,525,610	25,918,928	
45	Austin				13,731,730	
46	Houston	200,293,148,122	0.1002630	200,819,919	20,742,168	
47	Hill	1,644,854,398	0.0901830	1,483,379	1,846,949	
48	Paris	3,322,980,381	0.0850	2,824,533	2,170,852	
49	Collin	125,262,578,238	0.079810	99,972,064	11,260,862	
50	Blinn Maintenance Tax District In the cas	2,649,771,965	0.06010	1,592,513	7,563,248	

^{*}Indicates a Maintenance Tax District. In the case of a tax rate range, the average was used.

		Sorted by:			
Order	College	Valuation Tax Rate		Estimated FY	2016-17 Funded
				2018 Levy	Contact Hours
1	Dallas	228,748,604,264	0.1242380	284,192,691	27,091,277
2	Tarrant	163,247,293,925	0.140060	228,644,160	17,294,089
3	Alamo	146,053,800,746	0.149150	217,839,244	19,343,496
4	Houston	200,293,148,122	0.1002630	200,819,919	20,742,168
5	Austin	197,942,073,469	0.10080	199,525,610	13,731,730
6	Lone Star	170,234,835,237	0.10780	183,513,152	25,918,928
7	Collin	125,262,578,238	0.079810	99,972,064	11,260,862
8	San Jacinto	52,400,000,000	0.1833350	96,067,540	12,184,984
9	South Texas	36,595,441,049	0.1850	67,701,566	12,707,552
10	Del Mar	26,119,893,084	0.2591630	67,693,099	4,660,913
11	El Paso	41,101,169,398	0.1416380	58,214,874	9,838,016
12	Laredo	13,249,895,497	0.3380510	44,791,404	3,061,968
13	Lee	11,576,432,163	0.25040	28,987,386	3,081,895
14	Midland*	22,851,982,723	0.160250	28,622,108	2,249,232
15	Amarillo*	12,914,679,011	0.25750	28,608,228	3,762,381
16	Odessa	12,908,617,052	0.206420	26,645,967	2,383,662
17	McLennan	15,990,719,672	0.1503460	24,041,407	3,666,068
18	Brazosport	7,513,900,186	0.3032490	22,785,827	1,550,532
19	College of the Mainland	10,505,593,484	0.2167910	22,775,181	1,661,208
20	Tyler	10,889,231,782	0.1999260	21,770,406	5,040,424
21	Texas Southmost	12,251,143,955	0.1624070	19,896,715	1,533,273
22	Grayson	9,569,767,740	0.18120	17,340,419	1,869,280
23	Weatherford*	11,823,555,583	0.165630	17,119,133	2,340,553
24	Alvin	9,370,102,333	0.1807500	16,936,460	2,276,488
25	Victoria	6,976,216,512	0.2170	15,138,390	1,457,984
26	Central Texas	9,759,935,669	0.13990	13,654,150	4,754,444
27	Trinity Valley*	8,898,568,839	0.188540	12,846,204	3,112,856
28	Galveston	7,614,870,215	0.16661880	12,687,805	1,006,672
29	Temple*	4,608,681,213	0.25035	10,788,602	1,918,930
30	South Plains	2,540,327,169	0.3957310	10,052,862	4,076,770
31	Howard	2,944,420,049	0.3142850	9,253,871	1,390,236
32	Panola	3,326,188,520	0.2570	8,548,304	1,339,056
33	Western Texas	2,412,554,600	0.3300	7,961,430	1,003,216
34	Angelina	4,120,465,247	0.1809920	7,457,712	1,927,248
35	Texarkana	5,407,780,085	0.1181150	6,387,399	1,820,372
36	Kilgore	3,645,512,324	0.1750	6,379,647	2,529,858
37	Wharton	4,463,622,876	0.1355	6,048,209	2,749,888
38	Northeast Texas	4,035,378,995	0.130	5,245,993	1,295,656
39	Southwest Texas	2,994,836,070	0.16520	4,947,469	2,204,160
40	North Central Texas*	3,353,426,465	0.17120	4,473,605	3,221,408
41	Navarro	3,233,006,446	0.12180	3,937,802	4,071,170
42	Coastal Bend	1,484,978,244	0.12180	2,906,102	1,935,904
43	Paris	3,322,980,381	0.0850	2,824,533	2,170,852
44	Vernon	1,157,018,340 0.2323670		2,688,529	1,291,238
45	Frank Phillips*	1,116,132,040	0.252	2,455,490	594,484
46	Blinn	2,649,771,965			7,563,248
47	Hill	1,644,854,398	0.0901830	1,592,513 1,483,379	1,846,949
48	Clarendon*			1,345,074	688,652
49	Cisco	452,820,120	221,999,746 0.3011490 452,820,120 0.2000		1,349,280
50	Ranger	129,876,847	0.2236060	905,640 290,412	947,488
	Maintenance Tax District. In the cas	<u> </u>		230,412	J+1,400

^{*}Indicates a Maintenance Tax District. In the case of a tax rate range, the average was used.

		Sorted by:			
Order	College	Valuation	Tax Rate	Estimated FY	2016-17 Funded
				2018 Levy	Contact Hours
1	Dallas	228,748,604,264	0.1242380	284,192,691	27,091,277
2	Lone Star	170,234,835,237	0.10780	183,513,152	25,918,928
3	Houston	200,293,148,122	0.1002630	200,819,919	20,742,168
4	Alamo	146,053,800,746	0.149150	217,839,244	19,343,496
5	Tarrant	163,247,293,925	0.140060	228,644,160	17,294,089
6	Austin	197,942,073,469	0.10080	199,525,610	13,731,730
7	South Texas	36,595,441,049	0.1850	67,701,566	12,707,552
8	San Jacinto	52,400,000,000	0.1833350	96,067,540	12,184,984
9	Collin	125,262,578,238	0.079810	99,972,064	11,260,862
10	El Paso	41,101,169,398	0.1416380	58,214,874	9,838,016
11	Blinn	2,649,771,965	0.06010	1,592,513	7,563,248
12	Tyler	10,889,231,782	0.1999260	21,770,406	5,040,424
13	Central Texas	9,759,935,669	0.13990	13,654,150	4,754,444
14	Del Mar	26,119,893,084	0.2591630	67,693,099	4,660,913
15	South Plains	2,540,327,169	0.3957310	10,052,862	4,076,770
16	Navarro	3,233,006,446	0.12180	3,937,802	4,071,170
17	Amarillo*	12,914,679,011	0.25750	28,608,228	3,762,381
18	McLennan	15,990,719,672	0.1503460	24,041,407	3,666,068
19	North Central Texas*	3,353,426,465	0.17120	4,473,605	3,221,408
20	Trinity Valley*	8,898,568,839	0.188540	12,846,204	3,112,856
21	Lee	11,576,432,163	0.25040	28,987,386	3,081,895
22	Laredo	13,249,895,497	0.3380510	44,791,404	3,061,968
23	Wharton	4,463,622,876	0.1355	6,048,209	2,749,888
24	Kilgore	3,645,512,324	0.1750	6,379,647	2,529,858
25	Odessa	12,908,617,052	0.206420	26,645,967	2,383,662
26	Weatherford*	11,823,555,583	0.200420	17,119,133	2,340,553
27	Alvin	9,370,102,333	0.1807500	16,936,460	2,276,488
28	Midland*	22,851,982,723	0.160250	28,622,108	2,249,232
29	Southwest Texas	2,994,836,070	0.16520	4,947,469	2,204,160
30	Paris	3,322,980,381	0.10320	2,824,533	2,170,852
31	Coastal Bend	1,484,978,244	0.19570	2,906,102	
32	Angelina	4,120,465,247	0.1809920	7,457,712	1,935,904 1,927,248
33	Temple*	4,608,681,213	0.25035	10,788,602	1,918,930
34	Grayson	9,569,767,740	0.18120	17,340,419	1,869,280
35	Hill	1,644,854,398	0.0901830	1,483,379	1,846,949
36	Texarkana	5,407,780,085	0.0901830	6,387,399	1,820,372
37	College of the Mainland	10,505,593,484	0.2167910	22,775,181	1,661,208
38	Brazosport	7,513,900,186	0.3032490	22,775,181	1,550,532
39	Texas Southmost	12,251,143,955	0.3032490	19,896,715	1,533,273
40	Victoria	6,976,216,512		15,138,390	
41	Howard		0.2170		1,457,984 1,390,236
41			2,944,420,049 0.3142850 9,253,871		
43	Cisco Panola	3,326,188,520	452,820,120 0.2000 905,640		1,349,280
44	Northeast Texas	4,035,378,995	- 		1,339,056 1,295,656
45	Vernon	1,157,018,340			1,291,238
					1,006,672
46 47	Galveston Western Toyas		614,870,215		· · ·
	Western Texas	2,412,554,600			1,003,216
48	Ranger Clarendon*	129,876,847	 		947,488
49		221,999,746	0.3011490	1,345,074	688,652
50	Frank Phillips* Maintenance Tax District. In the case	1,116,132,040	0.256	2,455,490	594,484

^{*}Indicates a Maintenance Tax District. In the case of a tax rate range, the average was used.

						Sorted by:
Order	College	Valuation	Tax Rate	Estimated FY	2016-17 Funded	Taxes Levied Per
				2018 Levy	Contact Hours	Contact Hour
						(Levy/Contact Hours)
1	Brazosport	7,513,900,186	0.3032490	22,785,827	1,550,532	14.70
2	Laredo	13,249,895,497	0.3380510	44,791,404	3,061,968	14.63
3	Austin	197,942,073,469	0.10080	199,525,610	13,731,730	14.53
4	Del Mar	26,119,893,084	0.2591630	67,693,099	4,660,913	14.52
5	College of the Mainland	10,505,593,484	0.2167910	22,775,181	1,661,208	13.71
6	Tarrant	163,247,293,925	0.140060	228,644,160	17,294,089	13.22
7	Texas Southmost	12,251,143,955	0.1624070	19,896,715	1,533,273	12.98
8	Midland*	22,851,982,723	0.160250	28,622,108	2,249,232	12.73
9	Galveston	7,614,870,215	0.16661880	12,687,805	1,006,672	12.60
10	Alamo	146,053,800,746	0.149150	217,839,244	19,343,496	11.26
11	Odessa	12,908,617,052	0.206420	26,645,967	2,383,662	11.18
12	Dallas	228,748,604,264	0.1242380	284,192,691	27,091,277	10.49
13	Victoria	6,976,216,512	0.2170	15,138,390	1,457,984	10.38
14	Houston	200,293,148,122	0.1002630	200,819,919	20,742,168	9.68
15	Lee	11,576,432,163	0.25040	28,987,386	3,081,895	9.41
16	Grayson	9,569,767,740	0.18120	17,340,419	1,869,280	9.28
17	Collin	125,262,578,238	0.079810	99,972,064	11,260,862	8.88
18	Western Texas	2,412,554,600	0.3300	7,961,430	1,003,216	7.94
19	San Jacinto	52,400,000,000	0.1833350	96,067,540	12,184,984	7.88
20	Amarillo*	12,914,679,011	0.25750	28,608,228	3,762,381	7.60
21	Alvin	9,370,102,333	0.1807500	16,936,460	2,276,488	7.44
22	Weatherford*	11,823,555,583	0.165630	17,119,133	2,340,553	7.31
23	Lone Star	170,234,835,237	0.10780	183,513,152	25,918,928	7.08
24	Howard	2,944,420,049	0.3142850	9,253,871	1,390,236	6.66
25	McLennan	15,990,719,672	0.1503460	24,041,407	3,666,068	6.56
26	Panola	3,326,188,520	0.2570	8,548,304	1,339,056	6.38
27	El Paso	41,101,169,398	0.1416380	58,214,874	9,838,016	5.92
28	Temple*	4,608,681,213	0.25035	10,788,602	1,918,930	5.62
29	South Texas	36,595,441,049	0.1850	67,701,566	12,707,552	5.33
30	Tyler	10,889,231,782	0.1999260	21,770,406	5,040,424	4.32
31	Frank Phillips*	1,116,132,040	0.256	2,455,490	594,484	4.13
32	Trinity Valley*	8,898,568,839	0.188540	12,846,204	3,112,856	4.13
33	Northeast Texas	4,035,378,995	0.130	5,245,993	1,295,656	4.05
34	Angelina	4,120,465,247	0.1809920	7,457,712	1,927,248	3.87
35	Texarkana	5,407,780,085	0.1181150	6,387,399	1,820,372	3.51
36	Central Texas	9,759,935,669	0.13990	13,654,150	4,754,444	2.87
37	Kilgore	3,645,512,324	0.1750	6,379,647	2,529,858	2.52
38	South Plains	2,540,327,169	0.3957310	10,052,862	4,076,770	2.47
39	Southwest Texas	2,994,836,070	0.16520	4,947,469	2,204,160	2.24
40	Wharton	4,463,622,876	0.1355	6,048,209	2,749,888	2.20
41	Vernon	1,157,018,340	0.2323670	2,688,529	1,291,238	2.08
42	Clarendon*	221,999,746	0.3011490	1,345,074	688,652	1.95
43	Coastal Bend	1,484,978,244	0.19570	2,906,102	1,935,904	1.50
44	North Central Texas*	3,353,426,465	0.17120	4,473,605	3,221,408	1.39
45	Paris	3,322,980,381	0.0850	2,824,533	2,170,852	1.30
46	Navarro	3,233,006,446	0.12180	3,937,802	4,071,170	0.97
47	Hill	1,644,854,398	0.0901830	1,483,379	1,846,949	0.80
48	Cisco	452,820,120	0.2000	905,640	1,349,280	0.67
49	Ranger	129,876,847	0.2236060	290,412	947,488	0.31
50	Blinn	2,649,771,965	0.06010	1,592,513	7,563,248	0.21

In the case of a tax rate range, the average was used.

SOURCES

- Alvin Community College Administrative Procedures Manual
- Alvin Community College Annual Financial Report
- Alvin Community College Strategic Plan
- Alvin Community College Continuing Education and Workforce Development (CEWD)
- Alvin Community College Department of Continuing Education
- Alvin Community College Fiscal Analysis and Budget
- Alvin Community College Foundation
- Alvin Community College Office of Human Resources (Informer)
- Alvin Community College Office of Student Services
- Alvin Community College Office of the President
- Alvin Community College Registrar's Office
- Alvin Community College Ellucian Data System Colleague
- Texas Association of Community Colleges (TACC)
- Texas Education Agency (http://www.tea.state.tx.us)
- THECB Accountability System (http://www.txhigheredaccountability.org/acctpublic/)
- THECB CBM001 Report
- THECB Educational Data Center (http://www.thecb.state.tx.us)
- ZogoTech Data Warehouse